

#### PUMPKIN

INCORPORATED

www.pumpkininc.com

#### How to Accommodate Additional Processors in the CubeSat Kit<sup>™</sup>

Andrew E. Kalman, Ph.D.

scalable

www.cubesatkit.com

modular

light

strong

customizable

affordable

Slide 1



Don't leave Earth without it



### **Introduction**

- Andrew E. Kalman
  - President and CTO, Pumpkin, Inc.
  - Author of



- Creator of the
- 20+ years of embedded systems design and programming experience
- Contact: aek@pumpkininc.com





INCORPORATED

Slide 2

#### **Outline**



- Part I: CubeSat Kit Architecture & Processor
- Part II: Choosing Processors
- Part III: Interfacing Additional Processors
- Part IV: Going it Alone
- Part V: Examples
- Part VI: Summary

# CubeSat Kit Architecture & Processor



INCORPORATED

Slide 4

- Versatile MCU-based architecture:
  - Modular approach w/ 90 x 96mm PCB form factor.
  - 104-pin stackable CSK Bus connectors form a backplane:
    - I/O, power, control, status, network, xcvr, switching, user-defined.
  - 48 I/O pins directly on CSK Bus.
  - +5V, +3.3V, VBATT & VBACKUP all on CSK Bus.
  - For uni- or multi-processor implementations.
- Every CSK module has full access to entire CSK Bus:
  - C&DH: source & endpoint for many signals.
  - EPS: deliver power to bus, status & control to C&DH.
  - COMM: handle Tx & Rx, use +3.3V for I/O, +5V for transmitter.
  - Payload: interface between C&DH and payload / experiment.





www.pumpkininc.com

#### CubeSat Kit Bus Connectors

P5.7 P5.5 P5.3 P5.1 P4.7 P4.7 P4.5 P4.3 P4.1 P3.7 P3.5 P3.3 P3.1 SENSE -FAULT SENSE -RESET -RESET -RESET -RESET -RESET -RESET -RESET -RESET -RESET SW -CTS MHX -DSR MHX SDA SYS SCL SYS res. USER0 USER2 USER4	$\begin{array}{c ccccc} H1 \\ H-2X26- \\ \hline 1 & 2 \\ 3 & 4 \\ 5 & 6 \\ 7 & 8 \\ 9 & 10 \\ 11 & 12 \\ 13 & 14 \\ 15 & 16 \\ 17 & 18 \\ 19 & 20 \\ 21 & 22 \\ 23 & 24 \\ 25 & 26 \\ 27 & 28 \\ 29 & 30 \\ 31 & 32 \\ 33 & 34 \\ 35 & 36 \\ 37 & 38 \\ 39 & 40 \\ 41 & 42 \\ 43 & 44 \\ 45 & 46 \\ 47 & 48 \\ 49 & 50 \\ 51 & 52 \end{array}$	P5.6 P5.4 P5.2 P5.0 P4.6 P4.4 P4.2 P4.0 P3.6 P3.4 P3.2 P3.0 VREF+ VREF+ VREF+ VREF- +5V USB	+5V_USB	AGND	P6.7 P6.5 P6.3 P6.1 P1.7 P1.5 P1.3 P1.1 P2.7 P2.5 P2.3 P2.1 +5V VCC SYS GND AGND S0 S1 S2 S3 S4 S2 S3 S4 S5 VBATT USER6 USER8 USER10	H2 H-2X 1 3 5 7 9 113 5 7 9 113 15 123 227 21 335 37 9 13 57 9 113 57 57 9 113 57 9 113 57 9 113 57 9 113 57 9 113 57 9 113 57 9 113 57 9 113 57 9 113 57 9 113 57 9 113 57 9 1 13 57 9 1 13 57 9 1 3 57 9 1 3 57 9 1 3 57 9 1 3 57 9 1 3 57 9 1 3 57 9 1 3 57 9 1 3 57 9 1 3 57 9 1 3 57 9 1 3 57 9 1 3 57 9 1 3 57 9 1 3 57 9 1 3 57 9 1 57 9 1 57 57 9 1 57 57 9 1 5 57 9 1 57 57 9 1 5 57 57 9 1 5 57 57 9 1 57 57 9 1 57 57 57 9 1 5 57 57 9 1 57 57 57 9 1 57 57 9 1 57 57 9 1 57 57 9 1 57 57 9 1 57 57 9 1 57 57 9 1 57 57 9 1 57 57 9 1 57 57 9 1 57 57 9 1 57 57 9 1 57 57 57 57 9 1 57 57 9 1 57 57 57 57 57 9 1 57 57 9 1 57 57 9 1 57 57 9 1 57 57 9 1 57 57 57 9 1 57 57 9 1 57 57 9 1 57 57 9 1 57 57 57 57 57 57 57 57 57 57 57 57 57	26-1 2468024680246802446802 3334446802 52	F P6.6 P6.2 P6.0 P1.6 P1.4 P1.2 P1.0 P2.6 P2.4 P2.2 P2.0 +5V VCC SYS GND GND S0 S1 S2 S3 S4 S5 VBATT USER7 USER11	+5V VCC_SYS
---	--	---	---------	------	--	---	--	---	----------------



light modular scalable customizable

CubeSat Workshop Developers' Conference 2007





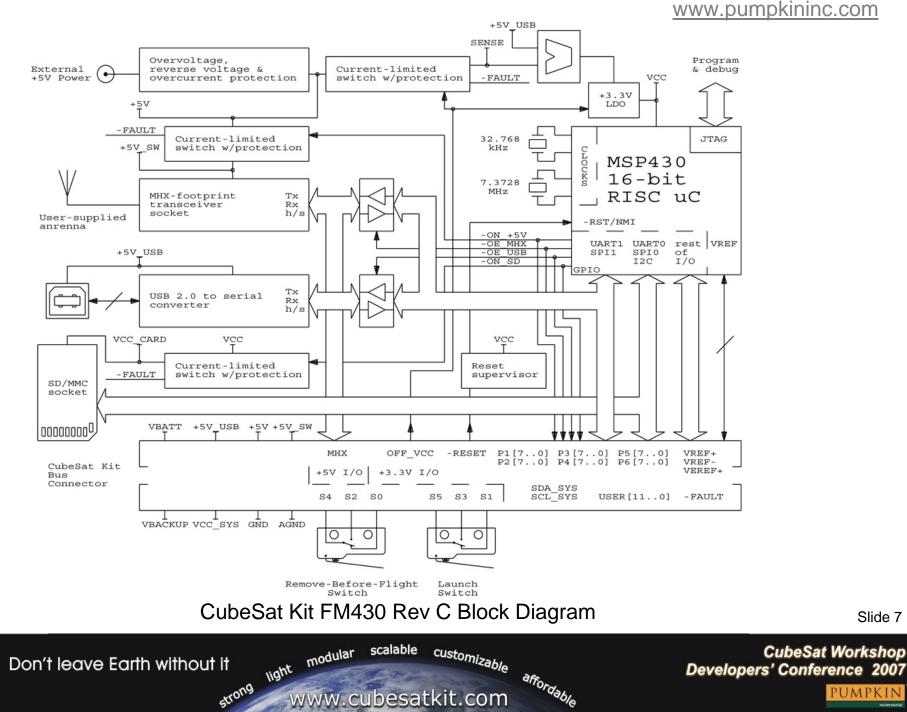
- CSK FM430 Flight Module features:
  - +5V supply, +3.3V core & I/O, reset via supervisor @ < +3.1V.</p>
  - MSP430F1612 MCU w/5KB RAM & 55KB Flash, 48 +3.3V I/O (36 unallocated).
  - Extremely low-power operation (< 5mA run, <  $40\mu$ A sleep).
  - 3 clocks: 32.768kHz, DCO (0-850kHz), 7.3728MHz.
  - Overcurrent, overvoltage, undervoltage & latch-up protection.
  - System-wide resources:
    - Flight MCU.
    - SD card (mass storage) interface.
    - Transceiver (MHX socket) / zero-power USB interface.
    - Launch & Remove-Before-Flight switches.
  - +5V external power jack, JTAG programming / debug interface.



Ô



INCORPORATED




PUMPKIN



INCORPORATED

www.pumpkininc.com




#### CubeSat Kit FM430 Flight Module Rev C

scalable

customizable

affordable

Slide 8



Don't leave Earth without it

light strong www.cubesatkit.com

modular



### **Choosing Processors**



- TI's 16-bit MSP430 RISC MCU
- Benefits:
  - Lowest-power MCU available, startup in 6µs.
  - Low-cost JTAG debugger & development boards.
  - Very C-friendly, good code density (esp. vs. 8-bit).
  - Versatile I/O, easy configuration, vectored interrupts.
  - Well supported, good tools & example code available.
  - Widely available (through distribution and as samples).
  - Good peripheral mix: USARTs (UART, SPI, I2C), DMA, ADC, DAC, WDT, counter/timers, etc.
- Limitations:
  - 64KB address space (MSP430X up to 1MB), no external memory.
  - Max clock 8MHz (new families 16 to 25MHz).
  - +3.6V max V<sub>CC</sub>, < 2mA output drive, no +5V-tolerant I/O.</p>
  - No PC host-like functions available (e.g. USB host, Ethernet).





www.pumpkininc.com

Slide 10

The FM430 Flight Module's MCU is well-suited to the C&DH role. With multitasking software it can handle:

- COM interface @ 19,200bps.
- SPI, I2C & async serial payload peripherals.
- FAT-based reading and writing to SD card mass memory.
- Control & monitoring of EPS & system power & health.
- Some PWM-based tasks (motor control, audio waveform output).
- More ...
- However, heavy computational loads involving e.g. noninteger divides / matrix inversions (e.g. for GPS waypoint calculations) or DSP-like signal processing exceed the MSP430's real-time capabilities.





www.pumpkininc.com

Possible multiprocessor architectures in the CubeSat Kit:

- Multiple "lesser or equal" low-power MCUs (e.g. small PICs or AVRs or even MSP430s) offload end-node computing. E.g. network of I2C or SPI slaves with FM430's MSP430 Flight MCU as the master.
- "Coprocessor approach" where one or more powerful (and consequently power-hungry) processors are onboard to perform dedicated functions at low duty cycle (e.g. < 10%) under FM430's command. PC/104, other SBC, ARM7/ARM9, PowerPC, DSP, gumstix, etc. running Linux or Windows or other OS. In these designs the FM430's role may be secondary.
- Multiple FM430s in one CubeSat Kit (1.5U or larger) using wired or wireless connectivity between them.
- N.B. Other onboard embedded processors (e.g. in transceivers) that are not open to the user are not considered to be part of the multiprocessor architecture.

scalable

www.cubesatkit.com

customizable

affordable

light modular

strong

Slide 11



Don't leave Earth without it





www.pumpkininc.com

Slide 12

Other reasons for adding additional processors:

- Already part of (sub-)payload hardware.
- Existing COTS software + hardware is ideally suited to a particular mission, or is only available solution.
- Processor testbeds (e.g. flight qualification of new processors).
- Sponsor- or partner-driven.
- Redundancy.
- Power requirements of additional processors will largely dictate how they are used, esp. in 1U CubeSats (1 - 5W total power). Most additional processors will spend their time asleep or powered off.
- Consider that from a mass and power standpoint, it's more efficient to pack more functionality into a single processor than to spread it amongst multiple processors. But your software has to be good to implement this correctly (and easily).



# Interfacing Additional Processors



- CubeSat Kit module design is relatively straightforward:
  - Required:
    - Conform to CSK PCB module specification (footprint).
    - Power from +5V and/or +3.3V, reset properly (e.g. via supervisor).
    - All I/O to FM430 must be +3.3V, avoid overcurrent (> 2mA).
    - If used, limit +5V\_USB draw to available (< 500mA).</p>
  - FM430 Interface:
    - Standard I2C, SPI and async serial interfaces (all +3.3V I/O).
    - User-defined for unallocated I/O from/to FM430 or other devices.
    - Handshaking required to access FM430's local resources (e.g. SD card, USB).
  - Optional:
    - Drive +5V I/O to MHX transceiver, control +5V\_SW.

modular

light

strong

- Interface to –RESET, OFF\_VCC & -FAULT (o.c.), etc.
- Use USER[11..0] bus in any way you want ... need not be +3.3V.


scalable

www.cubesatkit.com

customizable

affordable

Slide 13





- FM430 hardware design for additional processors:
  - None FM430 architecture is already defined.
  - Any additional h/w (e.g. for RS422) must be implemented in the I/O space on another (i.e. user) module. Shared I/O must be pinned out properly on user modules!
- FM430 software design for additional processors:
  - Largely user-defined:
    - Native serial interfaces (I2C, SPI, simple async serial devices) are ready to go.
    - Non-native interfaces & protocols (e.g. RS422, CAN, SLIP) will require software protocol(s) to pass data among processors and share control of bus signals where necessary.





www.pumpkininc.com

- A properly designed additional processor module will:
  - Conform to the CSK PCB module specification.
  - Fit inside a maximum volume of 90 x 96 x 15x(n+10)mm.
  - Run on +5V and/or +3.3V directly from the CSK Bus.
  - Connect to the minimum number of CSK Bus pins required to power the module and communicate with the FM430 and/or other processors at +3.3V.
  - Pass all unused CSK Bus pins on to other modules.
  - Be an enabling element of the responsive space approach that typifies CubeSats in particular and nanosatellites in general.



### **Going it Alone**



www.pumpkininc.com

- An alternative uni- or multiprocessor approach is to use module(s) other than the CubeSat Kit's FM430 Flight Module, i.e. use just the CubeSat Kit mechanicals (structure, etc.)
  - Drawbacks:
    - Available 90 x 96mm footprint limits choices (many PC/104 modules will not fit).
    - Design costs and times, lack of Pumpkin support, etc.
    - Useful FM430 features (extremely low power, USB, SD card) may not be present.
    - Inability to use other CSK modules (e.g. Clyde Space EPS).
    - Cannot draw support from CubeSat Kit community.
- 90 x 96mm PCB in the CubeSat Kit module / PC/104 footprint is mechanically compatible with the family of CubeSat Kit structures.



#### **Examples**



www.pumpkininc.com

- Earlier CubeSat designs:
  - QuakeSat: 3U, with underclocked Linux PC/104 SBC

light modular

strong

 GeneSat-1: 3U, with PIC18 C&DH processor & separate payload processor (MSP430?)

customizable

affordable


scalable


www.cubesatkit.com

 MAST: separable 3U, with 3 identical PIC18-based TUI "Magic Boards"

#### Current CubeSat Kit designs:

- Libertad-1: 1U, with FM430
- Delfi-C3: 3U, with FM430 & multiple I2C slaves
- Biolaunch-1: with FM430 & TMZ104 low-power SBC running Windows XP





Don't leave Earth without it

#### **Summary**



www.pumpkininc.com

- The CubeSat Kit architecture can easily accommodate additional processors.
- A variety of multiprocessor architectures are possible.
- The rules for harmonious multiprocessor operation are relatively simply satisfied.





customizable

affordable

modular

light

strong

scalable

www.cubesatkit.com




www.pumpkininc.com

#### **Q&A** Session

Thank you for attending this Pumpkin seminar at the CubeSat Workshop Developers' Conference 2007!

Slide 19

CubeSat Workshop Developers' Conference 2007



Don't leave Earth without it





www.pumpkininc.com

#### This presentation is available online in Microsoft<sup>®</sup> PowerPoint<sup>®</sup> and Adobe<sup>®</sup> Acrobat<sup>®</sup> formats at:

www.pumpkininc.com/content/doc/press/Pumpkin\_CSWSDC2007.ppt

and:

www.pumpkininc.com/content/doc/press/Pumpkin\_CSWSDC2007.pdf



#### **Suggested Reading**



www.pumpkininc.com

- 1. MSP430x15x, MSP430x16x, MSP430x161x Mixed Signal Microcontroller, Texas Instruments Datasheet SLAS368D, October 2002.
- 2. MSP430x1xx Family User's Guide Revision F, Texas Instruments SLAU049F, 2006.
- 3. Salvo User Manual, Pumpkin, Inc., 2003.
- 4. CubeSat Kit FM430 Flight Module datasheet, Pumpkin, Inc., 2007.



#### <u>Appendix</u>



www.pumpkininc.com

Slide 22

#### Speaker information

 Dr. Kalman is Pumpkin's president and chief technology architect. He entered the embedded programming world in the mid-1980's. After co-founding Euphonix, Inc – the pioneering Silicon Valley high-tech pro-audio company – he founded Pumpkin to explore the feasibility of applying high-level programming paradigms to severely memory-constrained embedded architectures. He holds two United States patents and is a consulting professor at Stanford University.

#### Acknowledgements

- Stanford Professors Bob Twiggs' and Jamie Cutler's continued support for the CubeSat Kit, and their inputs on enhancements and suggestions for future CubeSat Kit products, are greatly appreciated.
- Pumpkin's Salvo and CubeSat Kit customers, whose real-world experience with our products helps us improve and innovate.

#### Salvo, CubeSat Kit and CubeSat information

 More information on Pumpkin's Salvo RTOS and Pumpkin's CubeSat Kit can be found at <u>http://www.pumpkininc.com/</u> and <u>http://www.cubesatkit.com/</u>, respectively.

#### • Copyright notice

© 2007 Pumpkin, Inc. All rights reserved. Pumpkin and the Pumpkin logo, Salvo and the Salvo logo, The RTOS that runs in tiny places, CubeSat Kit, CubeSat Kit Bus and the CubeSat Kit logo are all trademarks of Pumpkin, Inc. All other trademarks and logos are the property of their respective owners. No endorsements of or by third parties listed are implied. All specifications subject to change without notice.

First presented at the CubeSat Developers' Workshop in Huntington Beach, California on April 19-21, 2007.

